









2-11-1, TSURUMAKI, TAMA-SHI, TOKYO 206-8551, JAPAN PHONE: (81) 42-357-2370

 $\label{eq:specifications} \mbox{\star Specifications and appearance are subject to change without prior notice for improvement.}$ $\boldsymbol{\ast}$ Read the instruction manual before putting the machine into service to ensure safety.

* This catalogue prints with environment-friendly soyink on recycle paper.



Direct-drive, high-speed, lockstitch sewing system with automatic thread trimmer

DDL-900C Series

JUKI Smart Solutions

Creation of "sewing"

Commitment to "seam quality" is poised to enter a new era with JUKI's next-generation sewing system.

The change is driven by digitalization.

Until recently, sewing machines have been adjusted by human operators based on

personal hunches and experience.

Now, with JUKI's digital sewing system DDL-9000C,

sewing machine adjustments are fully digitalized. The settings can be reproduced with total accuracy to perfectly





available by reading the



Vertically- and horizontally-driven digital feed mechanism




Thanks to the world's first vertically-driven digital feed mechanism, the feed dog height can be adjusted with ease according to the material fabric of product to be sewn, thereby improving seam quality.

Thanks to this digital feed mechanism, thread trimming is carried out with the feed dog lowered in the case the shorter-thread remaining thread trimming function is enabled.

As a result, the clearance provided between the throat plate and the material is eliminated, thereby stabilizing the length of thread remaining after thread trimming.

The feed dog does not protrude the top surface of throat plate when the sewing machine stops with its needle bar up, thereby facilitating placement/removal of the material on/from the top surface of throat plate and preventing the material from being damaged by the feed dog.



Various kinds of feed locus can be selected.

Digitalized vertically- and horizontally-driven feed mechanism allows easy adjustment of settings such as the feed locus only on the operation panel according to the material to be sewn.



















The picker device secures a sufficient length of needle thread, as well as it stabilizes the length of



Digital functions which accentuate excellent "seam" quality

Full-digital type

I .Adoption of the needle-thread active tension

Needle tension is digitally controlled

Needle thread tension which matches sewing conditions given can be set on the operation panel and stored in memory. The needle thread tension adjustment needs experience. However, for this sewing machine, thread tension data stored in memory is reproducible, thereby reducing the setup time when the product to be sewn is changed. Example: Needle-thread active tension demonstrates its effectiveness in the topstitching process.

For welting shoulders of a difficult-to-sew material, uniform stitches can be produced continuously by appropriately changing the sewing conditions even if the right and left material fabric differ in texture grain.



Full-digital type

II.Active presser foot pressure mechanism

The presser foot pressure is digitally controlled

Digital control system controls the presser foot pressure. Under the automatic mode, the multi-layered section detection function detects changes in material thickness to increase/decrease the presser foot pressure accordingly.

Under the manual mode, the presser foot pressure control function is assigned to the hand switch to enable operation with the hand switch.







The active presser foot pressure mechanism demonstrates its effectiveness in prevention of stitch gathering and loose stitches.

The needle thread tension, presser foot pressure, pitch, feed locus and feed dog height can be totally changed to link their adjustments appropriately.

Full-digital type Digital type III. Needle thread clamp

The device clamps the needle thread and draws it under the material at the beginning of sewing. The needle thread clamp device works to reduce the size of thread tangling in on the wrong side of the material. This expands the area around the needle entry, thereby allowing the use of various gauge components.


Remaining thread at the end of sewing reduced to 3 mm

Double-edge driven rotary knife system is adopted. The double edges of the knife intersect with each other directly under the needle entry point to trim the thread.

Achievement of thread length remaining on the material after thread trimming as short as 3 mm The grooved cam system is adopted to enable forcible release of the thread trimmer even if the thread trimmer locks.

The picker device is also adopted.

thread remaining on the material.



With reverse stitching (Wrong side)

Commitment to "seam quality" is poised to enter a new era with JUKI's next-generation sewing system.

Management of sewing performance and sewing machine by the utilization of IoT (Internet of Things)

Management, browsing and editing of data can be carried out on the application software

Data on sewing machine adjustments made according to the product to be sewn can be transferred to a commercially-available Android tablet in contactless mode. This enables quick check for uniform settings as well as confirmation of conditions of sewing machines in a sewing line, thereby facilitating setup changes.

The operation panel is also provided as standard with a USB port. Data management and software update can be carried out with ease using a USB thumb drive.

Data items of sewing can be numerically managed to ensure "stable quality" and "reduction in time required for setup changes".

Quantified sewing data can be externally taken from the sewing machine using an Android tablet or USB thumb drive.

** Android OS Version 6.0 is recommended to use JUKI Smart APP (Operation is confirmed with respect to Versions 5.0 and later.) Contact JUKI distributor in your area for how to use the application software





Digitalized control panel

Two different modes; i.e., the operator mode which prioritize ease of operation and the serviceperson mode, are prepared to respectively display indications according to the user.

In addition, installation of NFC enables data transfer to an Android tablet. Data transferred from the sewing machine to an Android tablet can be edited on the tablet

Full Digital Type

Adoption of a 4.3-inch large color liquid crystal touch panel ensures easy operation. The touch panel is provided with JUKI's unique intelligent sewing system features



Digital Type

Adoption of a black-and-white liquid crystal switch panel ensures easy operation. Since, unlike the CP panel, the black-and-white liquid crystal panel provides verbal explanation of its operation, it is easier for the operator to understand how to operate it.



Main functions of the full-digital model and digital model


Full-digital model	Digital model
0	0
0	0
0	×
0	×
0	0
0	(Support through an Android tablet)
0	0
0	×
	model O O O O O O O O O O O O O O O O O O



Functions necessary for sewing machine operation can be used with the hand switch

Functions of two hand switches can be set through the operation panel. Since the reverse-feed stitching lever is provided as standard, added functions can be customized. 20 different functions (needle-up/down correction sewing, reverse-feed correction sewing. 1-time reverse-feed stitching cancellation function, etc.) are available. Highly convenient operation is enabled by setting the functions which match the sewing process in combination.

The hand switches have been factory-assigned respectively with (A) Touch-back switch" and B Custom switch (to be set by the customer) at the time of shipment. The customer may assign other functions to these two hand



Hand switch (in the case it is assigned with the multi-layered section changeover function)

Full-digital type

·Detect Multi-layered section of material and automatically carry out the changeover of multi-layered section <Automatic mode> •Manually carry out the changeover of multi-layered section at an arbitrary timing with the hand switch <Manual mode> Set thread tension, presser foot pressure, pitch, feed locus and feed dog height separately for the normal section and multi-layered section of material ·Digitally control presser foot pressure

Digital type

·Manually carry out the changeover of multi-layered section at an arbitrary timing with the hand switch Set thread tension, presser foot pressure, pitch, feed locus and feed dog height separately for the normal section and multi-layered section of material

Auto-lifter AK-154 Full-digital type

Newly-developed auto-lifter device comes with a stepping motor. This not only increases the amount of lift of the presser foot from 8.5 mm to 13.5 mm at the maximum but also reduces the operating noise.

Thanks to the feature of the world's first top and bottom drive electronic feed mechanism to prevent the feed dog from protruding the top of throat plate, the material can be placed under presser foot and removed from there with ease and is not easily damaged.

*To lift the presser foot to its maximum amount of lift, it is necessary to set the amount of lift in two stages. %For the full-digital type model, the auto-lifter function is provided as standard

Commitment to seam quality "Reverse-feed stitching function by means of the reverse feed lever" is provided as standard

The operator carries out fine adjustment of correction sewing (within the stitch length of 1 pitch) using the reverse feed lever, thereby achieving "further improved seam quality".



LED light

The LED light illuminates the needle entry area in the just-under direction from the right and left sides of the needle bar. In comparison with the single-direction illumination, this LED light helps the operator carry out sewing more easily. Illuminance of the LED light is adjustable in five levels. It can also be used as an auxiliary lamp for working.



A whole host of optional parts are available With the optional parts, the sewing machineproduces seams that are best-suited to the material for a long time.

OPTIONS

Non-lubricated hook 22890206 Non-lubricated hook(with a needle guard) 22890404



Non-lubricated hook

The hook is used with the lubrication stopped, thereby preventing oil stains. The non-lubricated hook has a lace made of special plastic. a lace made of special plastic.

★The following two parts must be added to enable use of the non-lubricated hook in semi-dry head type machines or minute-quantity lubrication type machines.

Hook driving shaft stop-plug screw: 11079506 O-ring: R0036080200

Non-rotary bobbin

Hook: **27003557** Bobbin case: **27003755**

Bobbin: 27003805



The non-rotary bobbin eliminates irregular stitches which have a tendency to occur at some sewing speeds and bobbin-thread tension fluctuations which have a tendency to occur according to the bobbin thread remaining on the hook. Since the bobbin thread is fed without rotating the bobbin, the bobbin never idles.

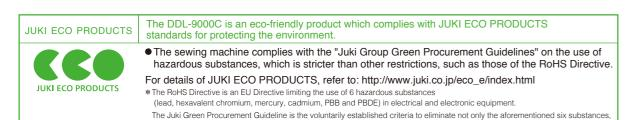
★The non-rotary bobbin requires an exclusive hook, bobbin and bobbin case.

Auto-lifter AK-154 (foot-pedal type) 40174617 Digital type

Newly-developed auto-lifter device comes with a stepping motor. This not only increases the amount of lift of the presser foot from 8.5 mm to 13.5 mm at the maximum but also reduces the operating noise.

- ★To lift the presser foot to its maximum amount of lift, it is necessary to set the amount of lift in two stages.
- ★For the full-digital type model, the auto-lifter function is provided as standard.

Electric-fan hook cooling device 40065571



but also other ones which also adversely affect the environment.



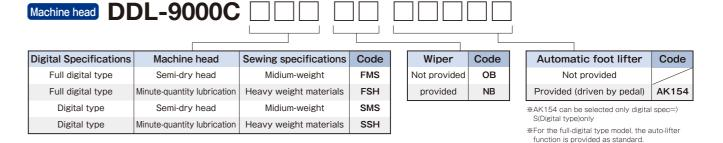
SPECIFICATIONS

MODEL	DDL-9000C-FMS	DDL-9000C-FSH	DDL-9000C-SMS	DDL-9000C-SSH	
Type	Full Digital Type Digital Type		Туре		
Application	Medium-weight	Heavy-weight	Medium-weight	Heavy-weight	
Lubrication	Semi-dry	Minute-quantity lubrication	Semi-dry	Minute-quantity lubrication	
Max. sewing speed	5,000sti/min*1	4,500sti/min*2	5,000sti/min*1	4,500sti/min*2	
Hand switch	Provided as standard (At the time of shipment: Hand switches are assigned respectively with the touch-back switch function and the one-touch changeover switch function.) 5mm				
Max. stitch length	5mm				
Thread trimming method	Double-edge rotary system				
Needle bar stroke	30.7mm	35.0mm	30.7mm	35.0mm	
Feed dog height	0.8mm	1.2mm	0.8mm	1.2mm	
Needle thread tension	Active tension		Spring type		
Presser foot pressure	Electronic control		Spring type		
Lift of the presser foot	By hand: 5.5mm, By knee: 15mm Au	uto: 1st stage 5.0 mm (*0.1~8.5mm), 2	2nd stage 8.5 mm (*8.5mm~13.5mm)	* Adjustable on the operation panel	
Needle*3	DB×1·DB×5(#11)	DB×1·DB×5(#21)	DB×1·DB×5(#11)	DB×1·DB×5(#21)	
	#9~18(Nm65~110)	#20~23(Nm125~160)	#9~18(Nm65~110)	#20~23(Nm125~160)	
Bobbin thread winder	Built in the top of machine head (provided with the bobbin thread retaining plate)				
Lubricating oil	JUKI New Defrix Oil No. 1 or JUKI CORPORATION GENUINE OIL 7 (equivalent to ISO VG7)				
Size of bed	517×178mm(distance from needle to machine arm:303mm)				
Machine head drive	Compact AC servomotor (400W) that is directly connected to the main shaft (direct-drive system)				
Power consumption	520VA				
Net weight	Machine head: 40.5kg(with AK-154)				

- *"sti/min" stands for "Stitches per Minute."
- *1 Stitch length of 4.00 mm or less: 5,000 sti/min; Stitch length of 4,05 5.00 mm; 4,000 sti/min *2 Stitch length of 4.00 or less: 4,500sti/min; Stitch length of 4.05 5.00mm; 4,000sti/min

WHEN YOU PLACE ORDERS

Please note when placing orders, that the model name should be written as follows



Head	Code	PSC box	Code		
Full digital type	0	Single-phase 100~120V	S		
Digital type	1	3-phase 200~240V	D		
		Single-phase 200~240V(For General Export)	K		
		Single-phase 200~240V(For CE)	N		
		Single-phase 200~240V(For CHINA)	U		
		Single-phase 200~240V(For CE)	Z		

To order, please contact your nearest JUKI distributor

Control box SC95 A